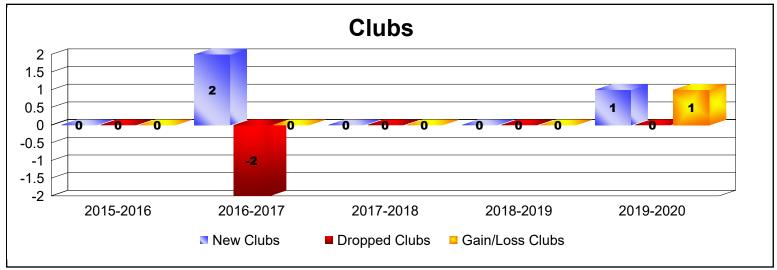
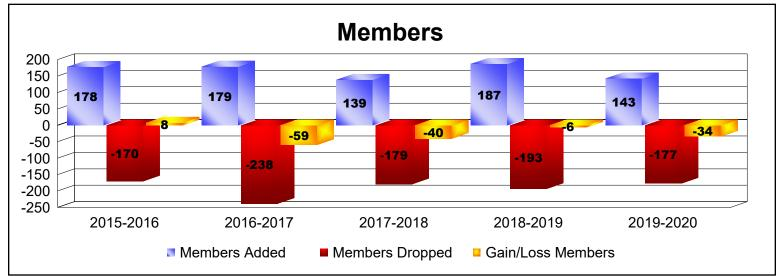
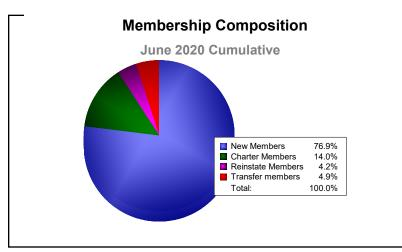
District 37

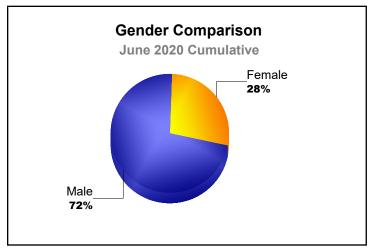
As of June 2020 Cumulative

Year	New Clubs	Dropped Clubs	Gain/ Loss Clubs	New Members	Charter Members	Reinstate Members	Transfer Members	Total Member Added	Total Members Dropped	Gain/ Loss Members
2015-2016	0	0	0	164	0	10	4	178	-170	8
2016-2017	2	-2	0	110	52	6	11	179	-238	-59
2017-2018	0	0	0	128	0	3	8	139	-179	-40
2018-2019	0	0	0	169	0	12	6	187	-193	-6
2019-2020	1	0	1	110	20	6	7	143	-177	-34
Average	1	0	0	136	14	7	7	165	-191	-26









MBR0065 Page 1 of 1 7/7/2020 3:46:30AM